# FURUNO<sup>®</sup>

# 15-INCH MULTI-COLOR HIGH-PERFORMANCE RADAR

### Models FR-1505/1510/1525 MARK-3

- Daylight-bright 15-inch multi-color, high-resolution display
- Logarithmic amplifier receiver
- 16-level yellow or green display with day and night color pallette
- Dual EBLs and VRMs, with floating origin
- Head-Up, Course-Up, North-Up or Headup True Bearing and True Motion modes
- True or relative echo trails
- Two target alarm zones

- 10-target Electronic Plotting Aid (EPA) with true or relative vectors
- Two user-programmable function keys for one-touch optimized radar setting
- Optional 20-target Auto Plotter ARP-17 (ATA)
- Optional Video Plotter RP-17
- Optional interface board to provide video output for external monitor
- Optional 42 rpm gearbox available







Catalogue No. R-171b

# Advanced video processing techniques to enhance detection capability on both short and long ranges

and long ranges shown on a 15-inch high-resolution display



FR-1505 MARK-3: 6 kW FR-1510 MARK-3: 12 kW FR-1525 MARK-3: 25 kW

Complies with the following regulations and standards

- IMO Resolutions MSC. 64 (67) Annex 4
- IEC 60936-1 Shipborne radar standard
- IEC 60945 General requirements
- IEC 60872-2 ATA (Optional ARP-17 required)

PILETA DE LA COMPANION DE LA C

The FURUNO FR-1505/1510/1525 MARK-3 X-band radars will reinforce Furuno's long established tradition of high performance and reliability. They meet the exacting international and national performance standards for use on ships requiring a radar with the display diameter of 180 mm. The Video Plotter RP-17 is available when Radar Mapping function is also required.

The 1505/1510/1525 MARK-3 employ advanced video processing techniques for improved noise rejection and automatic clutter suppression. They also feature clearly distinguished target trails from real targets by different color tones and accurate plotting, manually or automatically.

Five presentation modes are available: Head-up, Course-up, North-up, Head-up true bearing and True Motion with appropriate heading and speed data in IEC 61162 format.

A wide choice of antenna types is offered to meet the varying needs of individual installations. A high-speed scanner (42 rpm) is optionally available instead of standard 24 rpm.

Standard features include dual VRMs/EBLs where No.1 EBL may be off-centered and has a range marker on it, true/relative target trails, echo stretch, two target alarm zones, trackball for direct range/bearing readout, EPA, quick restart of transmission in case of accidental power-off, etc.


Two target alarm zones can be set in any sector at a desired range. Visual and audible warnings are produced to warn of a target entering the target alarm zone or preset CPA/TCPA zone.

The standard EPA (Electronic Plotting Aid) permits you to plot up to 10 targets. For SOLAS Convention ships, the Auto Plotter ARP-17 (ATA) and Video Plotter RP-17 are optionally available.

#### **Powerful Standard Features**

#### **True or Relative Target Trails**

Provided with ship's heading and speed data, the FR-1505/1510/1525 MARK-3 present true echo trails which permit intuitive recognition of surrounding situation without smearing of stationary targets, such as land. Relative echo trails are useful for identifying a target on a collision course. The echo trails are displayed in monotone or multilevel shading with a trail length selected between 15 s and 30 min, or continuously.



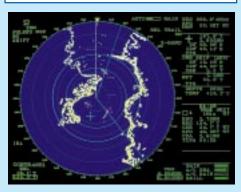
#### **Radar Plotting Facilities**

The new IMO Resolution defines 3 types of radar plotting facilities: Electronic Plotting Aid (EPA), Automatic Tracking Aid (ATA) and Automatic Radar Plotting Aid (ARPA).

All these Plotting Aids generate CPA and TCPA and


collision alerts, complying with all IMO and IEC standards. The FR-1505/1510/1525 MARK-3 provide EPA and ATA\*. \* with optional ARP-17

#### **EPA (Electronic Plotting Aid)**



Electronic plotting of 10 targets according to the new IMO and IEC standards. Automatically redraw vectors between manual plots, drops off vectors if not plotted more than 10 min as required by IMO/IEC.

## Automatic Tracking Aid (ATA) ARP-17 (Optional)



The Auto Plotter ARP-17 automatically tracks up to 20 targets acquired manually or automatically, presents target data, and triggers a collision alarm for the target on a collision course.

Target acquisition: Automatic or manual acquisition of up to

20 targets in 0.2-32 nm

Tracking range: 0.1-32 nm

Vector length: 0.5, 1, 3, 6, 15, 30 min, true or relative Audio-visual alarm: Produced against lost targets and threatening

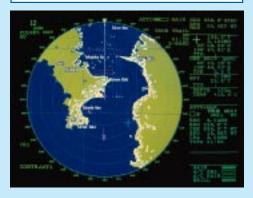
targets

Target data display: Range, bearing, course, speed and CPA/TCPA

of a chosen target

Note: ARP-17 can be used for 24 rpm scanner only.

#### Video Plotter RP-17 (Optional)



The Video Plotter RP-17 provides radar maps and storage of navigation events on two IC cards - a memory card (RAM) for storing the operator-created radar maps and a chart card (ROM) storing FURUNO made digital charts. The memory card retains operator-created radar maps of a maximum of 3,000 points. A radar map is a combination of map lines and symbols whereby the user can define and input the navigation data, route planning and monitoring data. The chart card (ROM) can drive the Electronic Reference Chart (ERC) - digital chart published by the Japanese Hydrographic Bureau. Nav lines, coastlines, buoys, etc. produced by operator by 3000 points in Radar mode, 6000 points with 98 waypoints and 10 routes on IC card in Chart mode at intervals of 0-30 s.

Map area: 0.125 to 96 nm Latitude limits: 85°N to 85°S

Memory:

Plot interval: 0 to 30 s or 0 to 9,99 nm

Chart mode: 6000 points for track points and

marks, 98 waypoints, 10 routes.

Radar map mode: 3000 points

#### SPECIFICATIONS OF FR-1505/1510/1525 MARK-3

#### **ANTENNA RADIATOR**

Slotted waveguide array Type Beamwidth

Radiator type XN12AF XN20AF XN24AF 4 ft 1.8° 6.5 ft 1.23° 8 ft 0.95° Length Beamwidth (H) Beamwidth (V) 20° 20°

Rotation Speed 24 or 42 rpm

Wind load 100 knots relative wind

#### **TRANSCEIVER**

Frequency Output Power 9410 ± 30 MHz (X-band) FR-1505 MARK-3: 6 kW FR-1510 MARK-3: 12 kW FR-1525 MARK-3

Pulselengths and Pulse Repetition Rates (PRR) Range scales (nm) P/L ( $\mu$ s) PRR (I

PRR (Hz) 0.125, 0.25 0.07 3000 0.07/0.15 0.75, 1.5 3 2 from 0.07/0.15/0.3 2 from 0.15/0.3/0.5/0.7 3000/1500 3000/1500 6 2 from 0.3/0.5/0.7/1.2 1500/1000 12, 24 2 from 0.5/0.7/1.2 1000/600 48 96 600

scillator Microwave integrated circuit (MIC)
Ferrite circulator with diode limiter Mixer and Local Oscillator

Duplexer

60 MHz, Logarithmic, BW 28/3 MHz

**Noise Figure** 

#### **DISPLAY UNIT**

15-inch diagonal color CRT 1024 x 768 dots **Picture Tube** 

Pixels: Effective diameter: 185 mm

Echo color: Yellow or green echoes in 16 levels

Presentation

Head-up, Course-up\*, North-up\*, Head-up true bearing\*,
True motion\*\*

\*Heading data required.

\*\*Heading and speed data required.

Range Scales and Range Ring Intervals (nm)

0.125, 0.25, 0.5, 0.75, 1.5, 3, 6, 0.025, 0.05, 0.1, 0.25, 0.25, 0.5, 1,

Minimum Range and discrimination

35 m Accuracy

1% of range in use or 10 m, whichever is greater Range:

Better than 1°

Bearing: Echo Trails

True or relative echo trails in monotone or multilevel shading (Speed and heading data required for true echo trails) 15, 30 s, 1, 3, 6, 15, 30 min, or continuous

Trail length:

Iral length: 15, 30 s, 1, 3, 6, 15, 30 min, or continuous EPA (Electronic Plotting Aid) Manual plotting of up to 10 targets with auto follow-up, true/rel vectors with a specified vector length (30 s, 1, 3, 6, 15 or 30 min) and target data readout (Speed and heading data required for true vectors)

Interface

BWC, BWR, DBK, DBS, DBT, DPT, GGA, GLL, HDG, HDM, MDA, MTW (\*), RMA, RMB, RMC, VBW, VTG, ZDA RSD (every 4 s), Channel 1 Input:

Output: TTL (When A/C RAIN control is pressed.)
DBK, DBS, DPT, MDA, MTW, VBW

Channel 2 Input:

Output:

Channel 3 Input: HDB, HDM, HDT, VHW

Other Features

Other Features
Automatic tuning, A/C sea/rain, Interference rejection, Second trace echo suppression, Echo stretch, Heading line off (self-returning), Two VRMs, Two EBLs with true/rel bearing readout\*, EBL/VRM offset, Instant day/night brilliance setting, Trackball cursor with range and true/rel bearing\* plus L/L\*\* readouts, Parallel index lines, Off-centering (up to 75% of range scale), Quick restart in case of accidental power-off, Nav data display\*\*, User-definable function

\*Heading data required for true bearing readout.

\*\*Nav data inputs required.

#### **ENVIRONMENTAL CONDITIONS** (Meets IEC 60945)

-25°C to +70°C (Antenna unit) -15°C to +55°C (Display unit) Temperature:

#### **POWER SUPPLY**

12/24/32 VDC, 295 W max,or 115/230 VAC, 50/60 Hz, 1ø, 465 VA max. 440 VAC, 50/60 Hz with stepdown transformer RU-1803 (12 VDC for FR-1505/1510 MARK-3 only)

#### **EQUIPMENT LIST**

#### Standard

Display Unit RDP-119 with sun visor (DC or AC)
Antenna Unit 1 unit 1 unit Antenna Ontic Turnscriver: RSB-0074 (24 rpm) or RSB-0075 (42 rpm)
Transceiver: RTR-067 (6 kW), RTR-062 (12 kW) or RTR-063 (25 kW)
Antenna Cable 15, 20, 30 m (specify)
Standard spare parts and installation materials
1 se 1 pc. 1 set (Specify model number, power supply, antenna type and rpm, and length of antenna cable when ordering.)

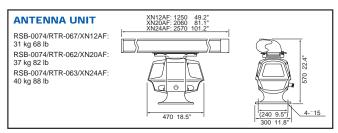
#### Optional

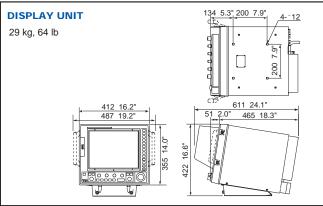
Power Cable CVV-S8x2C 15 m (for DC set)

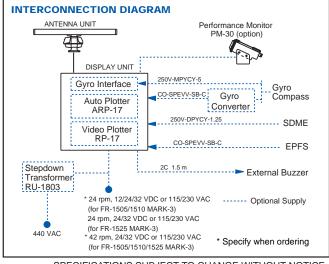
- Stepdown transformer RU-1803 (for 440 VAC, 50/60 Hz, 1ø mains)

- Stepdown transformer RO-1005 (It External Alarm Buzzer OP03-21 Gyro Interface GC-8 (built-in type) Gyro Converter AD-100 Video Plotter RP-17 (built-in type)
- Auto Plotter ARP-17 (ATA) For 24 rpm scanner only. Performance Monitor PM-30

- Handgrips
   Interface Kit for connection of XGA monitor OP03-153







#### SPECIFICATIONS SUBJECT TO CHANGE WITHOUT NOTICE

9910XXN Printed in Japan

JRUNO U.S.A., INC.	FURUNO DA
amas, Washington, U.S.A.	Hvidovre, Denr

FURUNO (UK) LIMITED
Denmead, Hampshire, U.K.
Phone: +44 2392-230303 Telefax: +44 2392-230101

FURUNO FRANCE S.A.
Bordeaux-Mérignac, France
Phone: +33 05 56 13 48 00 Telefax: +33 05 56 13 48 01

**FURUNO ESPAÑA S.A.** 

Madrid, Spain Phone: +34 91-725-90-88 Telefax: +34 91-725-98-97

#### ANMARK AS

enmark 36 77 45 00 Telefax: +45 36 77 45 01

FURUNO NORGE A/S Ålesund, Norway Phone: +47 70 102950 Telefax: +47 70 127021

FURUNO SVERIGE AB Västra Frölunda, Sweden Phone: +46 31-7098940 Telefax: +46 31-497093 FURUNO SUOMI OY

Helsinki, Finland Phone: +358 9 317277 Telefax: +358 9 3412930